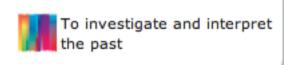
#### **Characteristics of a Historian**

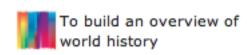
- An excellent knowledge and understanding of people, events, and contexts from a range of historical periods and of historical concepts and processes.
- The ability to think critically about history and communicate ideas very confidently in styles appropriate to a range of audiences.
- The ability to consistently support, evaluate and challenge their own and others' views using detailed, appropriate and accurate historical evidence derived from a range of sources.
- The ability to think, reflect, debate, discuss and evaluate the past, formulating and refining questions and lines of enquiry.
- A passion for history and an enthusiastic engagement in learning, which develops their sense of curiosity about the past and their understanding of how and why people interpret the past in different ways.
- A respect for historical evidence and the ability to make robust and critical use of it to support their explanations and judgments.
- A desire to embrace challenging activities, including opportunities to undertake high-quality research across a range of history topics.

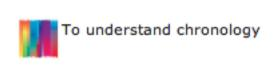
# **Learning Opportunities**

Key Stage 1	Key Stage 2
Look at:	Changes in Britain from the Stone Age to the Iron Age.
The lives of significant individuals in Britain's past who have contributed to our nation's achievements -	The Roman Empire and its Impact on Britain.
scientists such as Isaac Newton or Michael Faraday,	Britain's settlement by Anglo Saxons and Scots.
reformers such as Elizabeth Fry or William Wilberforce, medical pioneers such as William Harvey or Florence Nightingale, or creative geniuses such as	The Viking and Anglo Saxon struggle for the Kingdom of England.
Isambard Kingdom Brunel or Christina Rossetti.	A local history study.
• Key events in the past that are significant nationally and globally, particularly those that coincide with	A study of a theme in British history.
festivals or other events that are commemorated throughout the year.	• Early Civilizations achievements and an in-depth study of one of the following: Ancient Sumer; The Indus Valley; Ancient Egypt; The Shang Dynasty.
Significant historical events, people and places in	Ancient Egypt, The Shang Dynasty.
their own locality.	Ancient Greece.
	A non- European society that contrasts with British history
	chosen from:
	Early Islamic Civilization
	Mayan Civilization
	• Benin.
	History of interest to pupils*
	Items marked * are not statutory.

# **Learning Objectives**









## Milestones 1

### Years 1 and 2 History MTP

	Year 1		Y	Year 2		
To investigate and interpret the past		2	3	1	2	3
Observe or handle evidence to ask questions and find answers to questions about the past.		Υ	Υ		Υ	
Ask questions such as: What was it like for people? What happened? How long ago?		Υ	Υ		Υ	
Use artefacts, pictures, stories, online sources and databases to find out about the past.		Υ	Υ		Υ	
Identify some of the different ways the past has been represented.					Υ	
To build an overview of world history	1	2	3	1	2	3
Describe historical events.			Υ			
Describe significant people from the past.			Υ		Υ	
Recognise that there are reasons why people in the past acted as they did.					Υ	
To understand chronology	1	2	3	1	2	3
Place events and artefacts in order on a time line.					Υ	
Label time lines with words or phrases such as: past, present, older and newer.					Υ	
Recount changes that have occurred in their own lives.	Υ	Υ			Υ	Υ
Use dates where appropriate.			Υ	Υ	Υ	Υ
To communicate historically	1	2	3	1	2	3
Use words and phrases such as: a long time ago, recently, when my parents/carers were children, years, decades and		Υ	Υ			
centuries to describe the passing of time.						1
Show an understanding of the concept of nation and a nation's history.				Υ		
Show an understanding of concepts such as civilisation, monarchy, parliament, democracy, and war and peace.				Υ	Υ	

## Milestones 2

### Years 3 and 4 History MTP

	Year 3		ar 3		ear	4
To investigate and interpret the past	1	2	3	1	2	3
Use evidence to ask questions and find answers to questions about the past.	Υ	Υ		Υ	Υ	Υ
Suggest suitable sources of evidence for historical enquiries.	Υ	Υ		Υ		Υ
Use more than one source of evidence for historical enquiry in order to gain a more accurate understanding of history.	Υ	Υ		Υ		
Describe different accounts of a historical event, explaining some of the reasons why the accounts may differ.				Υ	Υ	
Suggest causes and consequences of some of the main events and changes in history.	Υ					Υ
To build an overview of world history	1	2	3	1	2	3
Describe changes that have happened in the locality of the school throughout history.	Υ					Υ
Give a broad overview of life in Britain from ancient until medieval times.	Υ					Υ
Compare some of the times studied with those of other areas of interest around the world.		Υ			Υ	
Describe the social, ethnic, cultural or religious diversity of past society.		Υ		Υ		
Describe the characteristic features of the past, including ideas, beliefs, attitudes and experiences of men, women and children.	Υ	Υ		Υ		
To understand chronology	1	2	3	1	2	3
Place events, artefacts and historical figures on a time line using dates.	Υ	Υ		Υ	Υ	
Understand the concept of change over time, representing this, along with evidence, on a time line.	Υ			Υ	Υ	Υ
Use dates and terms to describe events.	Υ	Υ		Υ	Υ	Υ
To communicate historically	1	2	3	1	2	3
Use appropriate historical vocabulary to communicate, including: dates, time period, era, change, chronology.	Υ	Υ		Υ	Υ	
Use literacy, numeracy and computing skills to a good standard in order to communicate information about the past.	Υ				Υ	Υ

# Milestones 3

# Years 5 and 6 History MTP

	Y	ear	5	Y	ear	6
To investigate and interpret the past	1	2	3	1	2	3
Use sources of evidence to deduce information about the past.		Υ	Υ	Υ		
Select suitable sources of evidence, giving reasons for choices.	Υ			Υ		
Use sources of information to form testable hypotheses about the past.		Υ	Υ	Υ		
Seek out and analyse a wide range of evidence in order to justify claims about the past.			Υ			
Show an awareness of the concept of propaganda and how historians must understand the social context of evidence			Υ		Υ	
studied.						
Understand that no single source of evidence gives the full answer to questions about the past.	Υ	Υ	Υ		Υ	
Refine lines of enquiry as appropriate.		Υ	Υ		Υ	
To build an overview of world history		2	3	1	2	3
Identify continuity and change in the history of the locality of the school.				Υ		
Compare some of the times studied with those of the other areas of interest around the world.	Υ		Υ	Υ		
Describe the social, ethnic, cultural or religious diversity of past society.		Υ		Υ		
Describe the characteristic features of the past, including ideas, beliefs, attitudes and experiences of men, women and children.	Υ	Υ			Υ	
To understand chronology	1	2	3	1	2	3
Describe the main changes in a period of history (using terms such as: social, religious, political, technological and cultural).		Υ	Υ	Υ	Υ	
Identify periods of rapid change in history and contrast them with times of relatively little change.			Υ	Υ		
Understand the concepts of continuity and change over time, representing them, along with evidence, on a time line.	Υ	Υ	Υ	Υ		
Use dates and terms accurately in describing events.	Υ	Υ	Υ		Υ	
To communicate historically		2	3	1	2	3
Use appropriate historical vocabulary to communicate, including: dates, time period, era, chronology, continuity, change, century, decade, legacy	Υ	Υ	Υ	Υ		
Use literacy, numeracy and computing skills to a exceptional standard in order to communicate information about the			Υ		Υ	_
past.				\ \ \ \ \ \ \ \ \ \ \ \ \ \ \ \ \ \ \		
Use original ways to present information and ideas.	Υ			Υ		